
SALICE


Conecta • Assembly • Single door with holder DQG3B



Fix the holders to the cabinet side using the woodscrews



Insert the hinge into the holder




Lock the hinge into place using the back cam



Apply the flange and the screw cover caps


Fix the holders to the cabinet side using the woodscrews



Insert the hinges into the holders



Lock the hinges into place using the back cam





Apply the flange and the screw cover caps